AS Tallinna Vesi Results for the 2nd quarter of 2022 29 July 2022



Presenters





CFO



Aleksandr Timofejev Member of the Management Board

Taavi Gröön Member of the Management Board





Highlights of the 2nd quarter of 2022

- Dividend pay-out on 29th of June.
- Contract with Telia to start installing smart water meters.
- Providing free water on from public taps and water tanks on events.
- Preparing the pipeline reconstruction strategy in cooperation with TalTech.
- Co-operation with Tallinn City to prepare the public water supply and sewerage development plan.
- Preparations of the new Administrative Agreement with the City of Tallinn are ongoing.





Ongoing investment projects

Total investments into fixed assets in the 6 months of 2022: €7,44 mln

Investments into the network:


- In 6 months of 2022 we have reconstructed 10 000 metres of networks
- Network renewals are ongoing on Järvevana Road, Sõle, Kolde, • Ehte, Kotka and Sitsi street, in the Astangu area and Ussimäe road.

Investments into water and wastewater treatment plants: Water treatment plant:

- Filters
- Pumping station on Rummu street

Wastewater treatment plant:


- Main feed pumping station shaft
- Effluent outlet tower
- Aeration tanks (biological treatment)



Operations update



Water quality Q2:100% (2021:99.7%) 6 m: 100% (2021: 99.87%)



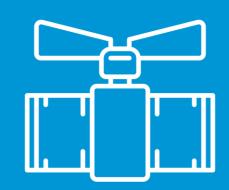
Effluent Q2: 100% compliant (2021: 100%) 6 m: 100% compliant (2021: 100%)

> Customer satisfaction Q2: 4.3 out of 5 (2021: 4.3) 6 m: 4.3 out of 5 (2021: 4.3)

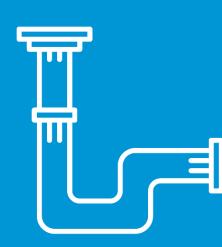




Leakage rate **Q2: 14.3%** (2021: 14.6%) 6 m: 17.67% (2021: 15.01%)



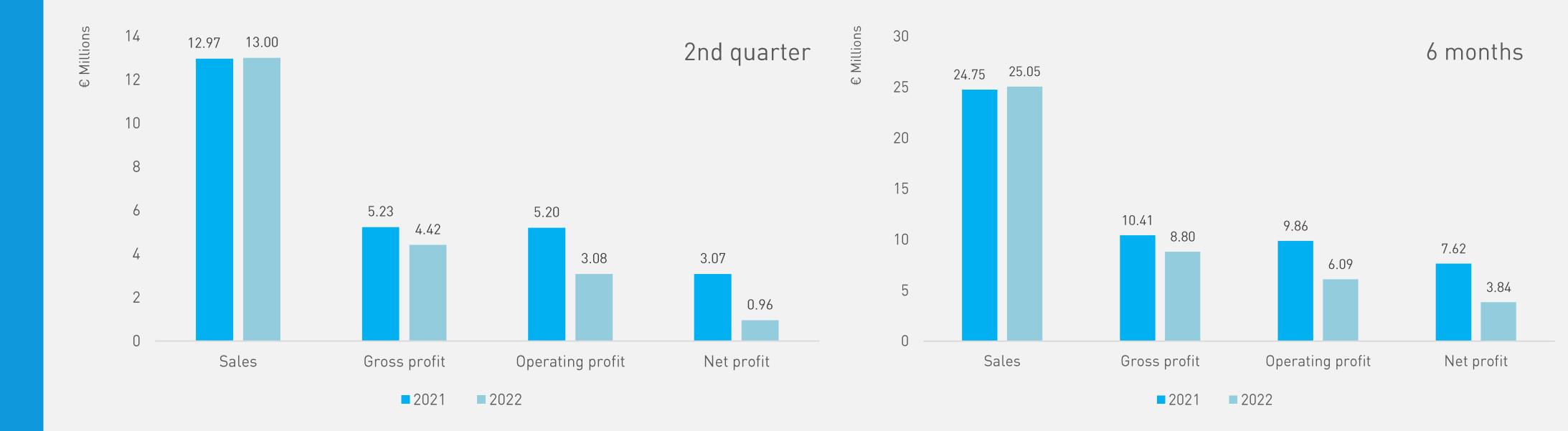
Average duration of water interruption per property Q2: 3.51 h (2021: 2.85h) 6 m: 3.46 (2021: 3.10 h)



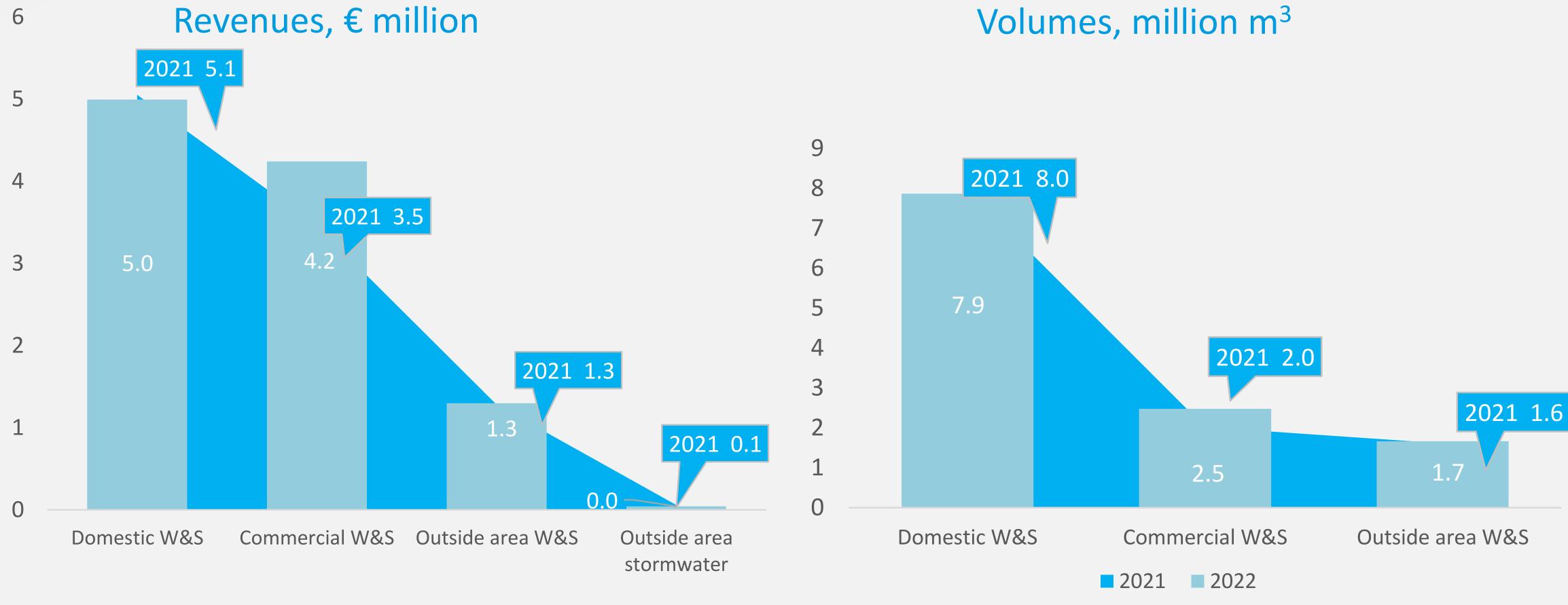
Rehabilitation of networks Q2: 6,787 m (2021: 6,280 m) 6 m: 10,000 m (2021: 8,300m)



Financial highlights of the 2nd quarter of 2022



Water & wastewater revenues in the 2nd quarter of 2022



2021 2022





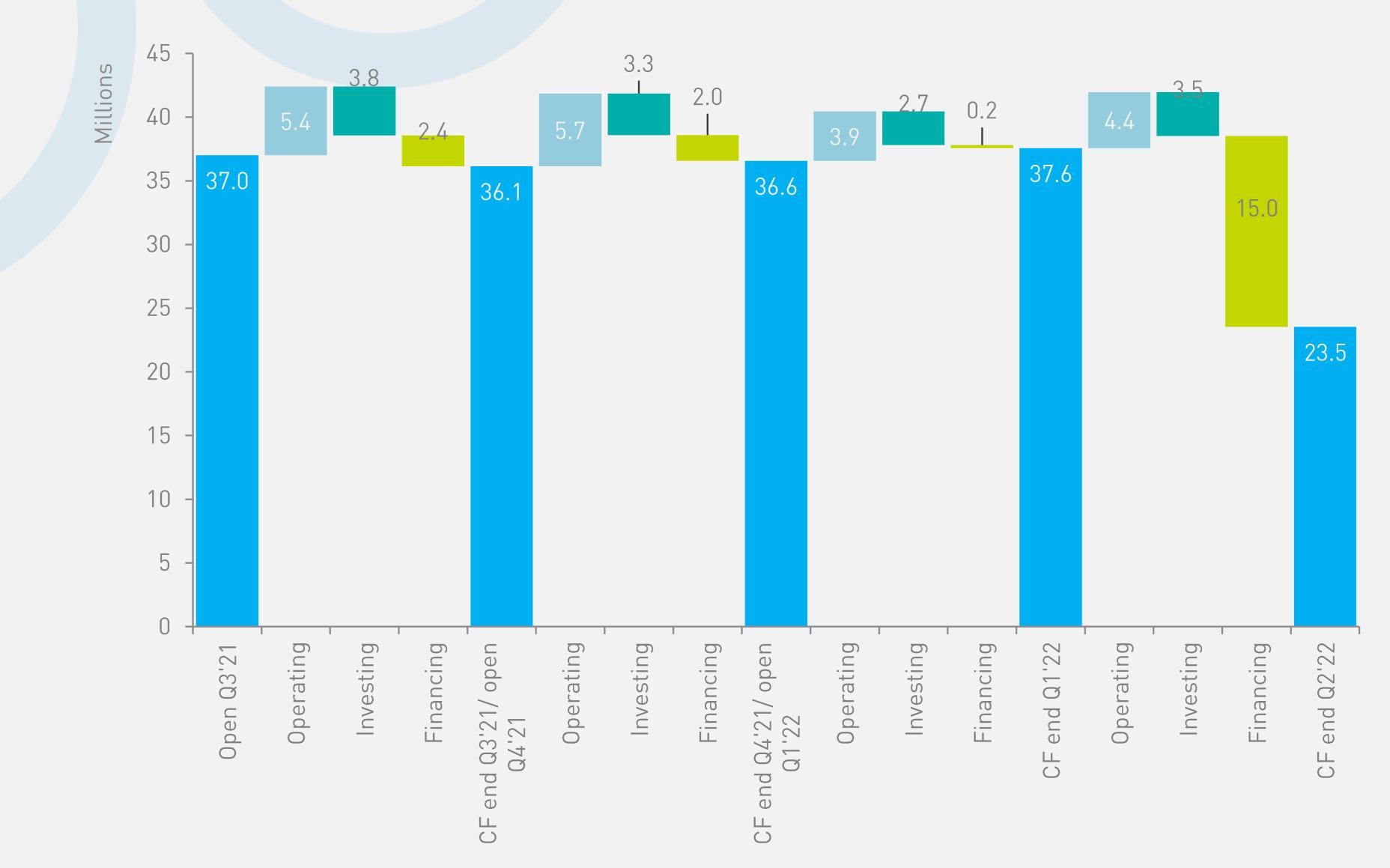


Total costs in the 2nd quarter of 2022

€ million	Q2 2022	Q2 2021	Change €	Change %	6 months 2022	6 months 2021	Change €	Change %
Water abstraction charges	-0.3	-0.3	0.0	-1.6%	-0.6	-0.6	0.0	-3.4%
Chemicals	-0.5	-0.4	-0.1	-17.9%	-1.0	-0.9	-0.2	-18.7%
Electricity	-1.8	-0.9	-0.9	-99.9%	-3.5	-1.8	-1.7	-95.7%
Pollution tax	-0.2	-0.2	0.0	-5.9%	-0.5	-0.4	-0.1	-12.0%
Staff costs	-2.1	-1.9	-0.3	-14.2%	-4.1	-3.7	-0.4	-11.7%
Depreciation and amortisation	-1.4	-1.4	0.0	0.6%	-2.8	-2.8	-0.1	-1.8%
Construction services	-0.5	-1.3	0.8	62.9%	-0.8	-1.9	1.1	59.4%
Other cost of goods sold	-1.8	-1.4	-0.4	-29.7%	-2.9	-2.3	-0.6	-26.4%
Total Cost of Goods Sold	-8.6	-7.7	-0.8	-10.9%	-16.3	-14.3	-1.9	-13.4%
Marketing, General admin costs	-1.3	-1.1	-0.2	-17.1%	-2.6	-2.8	0.2	5.6%
TOTAL cost of goods sold,								
Marketing, Overhead	-9.9	-8.8	-1.0	-11.7%	-18.9	-17.1	-1.8	-10.3%
Net other income(+)/ expenses(-)	-0.1	1.1	-1.1	105.2%	-0.1	2.2	-2.3	104.6%
Net financial expenses	-0.1	-0.1	0.0	-17.8%	-0.2	-0.2	0.0	-12.8%



Cash position



Q&A session



Aleksandr Timofejev CEO Member of the Management Board

>,



Taavi Gröön CFO Member of the Management Board

0

0

Thank you!

IR & financial questions Taavi Gröön taavi.groon@tvesi.ee

Operational questions Aleksandr Timofejev aleksandr.timofejev@tvesi.ee

Subscribe to receive stock exchange releases and other information disclosed by AS Tallinna Vesi. Subscription can be done via e-mail: **tvesi@tvesi.ee**

0

Company ph., +372 62 62 200, E-mail tvesi@tvesi.ee